## **SIEMENS**

Product data sheet 3RT1015-1BB41



CONTACTOR, AC-3 3 KW/400 V, 1 NO, DC 24 V, 3-POLE, SIZE S00, SCREW CONNECTION

General technical data:		
product brand name		SIRIUS
Size of the contactor		S00
Protection class IP / on the front		IP20
Degree of pollution		3
Installation altitude / at a height over sea level / maximum	m	2,000
Ambient temperature / during operating	°C	-25 +60
Mechanical operating cycles as operating time		
of the contactor / typical		30,000,000
of the contactor with added auxiliary switch block / typical		10,000,000
<ul> <li>of the contactor with added electronics-compatible auxiliary switch block / typical</li> </ul>		5,000,000

Main circuit:		
Number of NC contacts / for main contacts		0
Number of NO contacts / for main contacts		3
Operating current		
• at AC-1 / at 400 V		
• at 40 °C ambient temperature / rated value	Α	18
• at AC-3 / at 400 V / rated value	Α	7
• at AC-4 / at 400 V / rated value	Α	6.5

• with 1 current path / at DC-1		
• at 24 V / rated value	Α	15
• at 110 V / rated value	Α	1.5
• with 2 current paths in series / at DC-1		
• at 24 V / rated value	Α	15
• at 110 V / rated value	Α	8.4
• with 3 current paths in series / at DC-1		
• at 24 V / rated value	Α	15
• at 110 V / rated value	Α	15
• with 1 current path / at DC-3 / at DC-5		
• at 24 V / rated value	Α	15
• at 110 V / rated value	Α	0.1
• with 2 current paths in series / at DC-3 / at DC-5		
• at 24 V / rated value	Α	15
• at 110 V / rated value	Α	0.25
• with 3 current paths in series / at DC-3 / at DC-5		
• at 24 V / rated value	Α	15
• at 110 V / rated value	Α	15
Service power		
• at AC-2 / at 400 V / rated value	kW	3
• at AC-3 / at 400 V / rated value	kW	3
at AC-4 / at 400 V / rated value	W	3,000
Control circuit:		
Voltage type / of control feed voltage		DC
Operating range factor control supply voltage rated value / of the magnet coil		
• for DC		0.85 1.1
Pull-in power / of the solenoid / for DC	W	3.3
Holding power / of the solenoid / for DC	W	3.3
Auxiliary circuit:		
Contact reliability / of the auxiliary contacts		1 faulty switching per 100 million (17 V, 1 mA)
Number of NC contacts / for auxiliary contacts / instantaneous switching		0
Number of NO contacts / for auxiliary contacts / instantaneous switching		1
Short-circuit:		
Design of the fuse link		
for about about the standard and the standard and the standard at the standard		

• for short-circuit protection of the auxiliary switch / required

• for short-circuit protection of the main circuit

fuse gL/gG: 10 A

• with type of assignment 1 / required	fuse gL/gG: 35 A
• at type of coordination 2 / required	fuse gL/gG: 20 A

Installation/mounting/dimensions:			
Mounting type		screw and snap-on mounting onto 35 mm standard mounting rail according to DIN EN 50022	
series installation		Yes	
Width	mm	45	
Height	mm	57.5	
Depth	mm	72	
Distance, to be maintained, to earthed part / sidewards	mm	6	

Connection type:	
Design of the electrical connection	
for main current circuit	screw-type terminals
<ul> <li>for auxiliary and control current circuit</li> </ul>	screw-type terminals
Type of the connectable conductor cross-section	
• for main contacts	
• solid	2x (0.5 1.5 mm²), 2x (0.75 2.5 mm²), max. 2x (0.75 4 mm²)
• finely stranded	
<ul> <li>with conductor end processing</li> </ul>	2x (0.5 1.5 mm²), 2x (0.75 2.5 mm²)
• for AWG conductors / for main contacts	2x (20 16), 2x (18 14), 1x 12
for auxiliary contacts	
• solid	2x (0.5 1.5 mm²), 2x (0.75 2.5 mm²), max. 2x (0.75 4 mm²)
• finely stranded	
<ul> <li>with conductor end processing</li> </ul>	2x (0.5 1.5 mm²), 2x (0.75 2.5 mm²)
• for AWG conductors / for auxiliary contacts	2x (20 16), 2x (18 14), 1x 12

## Certificates/approvals:

## **General Product Approval**

Functional Safety / Safety of Machinery











Type Examination

Declaration of Conformity

**Test Certificates** 



<u>other</u> <u>Special Test</u> <u>Certificate</u>

**Shipping Approval** 







GL







**Shipping Approval** 

other



other

Environmental Confirmations

**Further information:** 

Information- and Downloadcenter (Catalogs, Brochures,...)

http://www.siemens.com/industrial-controls/catalogs

Industry Mall (Online ordering system)

http://www.siemens.com/industrial-controls/mall

Cax online generator:

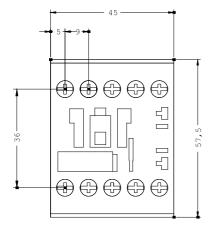
http://www.siemens.com/cax

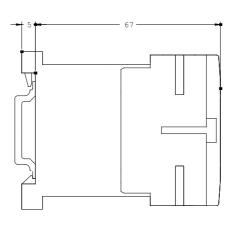
Service&Support (Manuals, Certificates, Characteristics, FAQs,...)

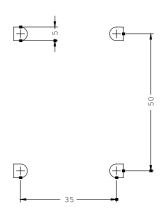
http://support.automation.siemens.com/WW/view/en/3RT1015-1BB41/all

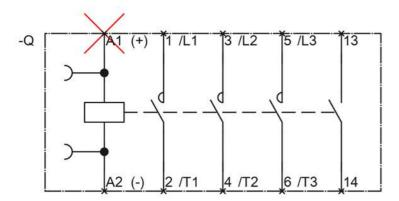
 $Image\ database\ (product\ images,\ 2D\ dimension\ drawings,\ 3D\ models,\ device\ circuit\ diagrams,\ ...)$ 

http://www.automation.siemens.com/bilddb/cax\_en.aspx?mlfb=3RT1015-1BB41









last change: Jun 18, 2014