SIEMENS

Product data sheet 3RW4073-2BB44



SIRIUS SOFT STARTER, S12, 230 A, 132 KW/400 V, 40 DEG., 200-460 V AC, 230 V AC, CAGE CLAMP TERMINALS

General details:		
product brand name		SIRIUS
Product equipment		
integrated bridging contact system		Yes
• thyristors		Yes
Product function		
intrinsic device protection		Yes
motor overload protection		Yes
 evaluation of thermal resistor motor protection 		No
reset external		Yes
adjustable current limitation		Yes
• inside-delta circuit		No
Product component / outlet for enine brake		No
Reference code		
• according to DIN EN 61346-2		Q
 according to DIN 40719 extended according to IEC 204-2 / according to IEC 750 		G

Operating current

Power Electronics:
Product designation

soft starters for standard applications

• at 40 °C / rated value	Α	230
• at 50 °C / rated value	Α	205
• at 60 °C / rated value	Α	180
Emitted mechanical power / for three-phase servomotors		
• at 230 V / at standard switching / at 40 °C		
• rated value	W	75,000
• at 400 V / at standard switching / at 40 °C		
• rated value	W	132,000
yielded mechanical performance (hp) / for three-phase squirrel cage motors / at 200/208 V / at standard circuit / at 50 °C / rated value	hp	60
Operating frequency		
• rated value	Hz	50 60
Relative negative tolerance / of the operating frequency	%	-10
Relative positive tolerance / of the operating frequency	%	10
Operating voltage / with standard circuit / rated value	V	200 460
Relative negative tolerance / of the operating voltage / with standard circuit	%	-15
Relative positive tolerance / of the operating voltage / with standard circuit	%	10
Minimum load in % of I_M	%	20
Adjustable rated current / of the motor / for motor overload protection / minimum	А	80
Continuous operating current in % of I_e / at 40°C	%	115
Active power loss / at operating current / at 40°C / during operating phase / typical	W	90

Control electronics:		
Voltage type / of control feed voltage		AC
Control supply voltage frequency / 1 / rated value	Hz	50
Control supply voltage frequency / 2 / rated value	Hz	60
Relative negative tolerance / of the control supply voltage frequency	%	-10
Relative positive tolerance / of the control supply voltage frequency	%	10
Control supply voltage / 1		
• at 50 Hz / for AC	V	230
• at 60 Hz / for AC	V	230
Relative negative tolerance / of the control supply voltage / at 60 Hz / for AC	%	-15
Relative positive tolerance / of the control supply voltage / at 60 Hz / for AC	%	10
Type of display / for fault signal		red

Mechanical design:		
Size of the engine control device		S12
Width	mm	160
Height	mm	230
Depth	mm	278
Mounting type		screw fixing
mounting position		With additional fan: With vertical mounting surface +/- 90° rotatable, with vertical mounting surface +/- 22.5° tiltable to the front and back Without additional fan: With vertical mounting surface +/-10° rotatable, with vertical mounting surface +/- 10° t
Distance, to be maintained, to the ranks assembly		
• upwards	mm	100
• sidewards	mm	5
• downwards	mm	75
Installation altitude / at a height over sea level	m	5,000
Cable length / maximum	m	300
Number of poles / for main current circuit		3
Electrical connections:		
Design of the electrical connection		
for main current circuit		busbar connection
for auxiliary and control current circuit		spring-loaded terminals
Number of NC contacts / for auxiliary contacts		0
Number of NO contacts / for auxiliary contacts		2
Number of changeover contacts / for auxiliary contacts		1
Type of the connectable conductor cross-section / for main contacts / for box terminal / when using the front clamping point		
• finely stranded / with conductor end processing		70 240 mm²
• finely stranded / without conductor end processing		70 240 mm²

Type of the connectable conductor cross-section / for main
contacts / for box terminal / when using the back clamping
noint

• finely stranded / with conductor end processing

without conductor final cutting / without conductor end processing

• stranded

• stranded

Type of the connectable conductor cross-section / for main contacts / for box terminal / when using both clamping points

• finely stranded / with conductor end processing

without conductor final cutting / without conductor end processing

120 ... 185 mm²

95 ... 300 mm2

120 ... 185 mm²

120 ... 240 mm2

min. 2x 50 mm², max. 2x 185 mm²

 $min.\ 2x\ 50\ mm^2,\ max.\ 2x\ 185\ mm^2$

Type of the connectable conductor cross-section / for AWG conductors / for main contacts / for box terminal • when using the back cl	050 500 Lov'l
when using the back cl	050 500 ()
	250 500 kcmil
when using the front c	3/0 600 kcmil
when using both clampi	min. 2x 2/0, max. 2x 500 kcmil
Type of the connectable conductor cross-section / for DIN cable lug / for main contacts	
• finely stranded	50 240 mm2
• stranded	70 240 mm2
Type of the connectable conductor cross-section	
for AWG conductors / for main contacts	2/0 500 kcmil
Type of the connectable conductor cross-section	
• for auxiliary contacts	
• solid	2x (0.25 1.5 mm²)
finely stranded / with conductor end processing	2x (0.25 1.5 mm²)
for AWG conductors / for auxiliary contacts	2x (24 16)

Ambient conditions:		
Ambient temperature		
during operating	°C	-25 +60
during storage	°C	-40 +80
Derating temperature	°C	40
Protection class IP		IP00

Certificates/approvals:

General Product Approval	EMC	For use in
		hazardous
		locations











other



Test Certificates

Shipping Approval

Special Test Certificate





GL



Declaration of Conformity

Environmental Confirmations

UL/CSA ratings

yielded mechanical performance (hp) / for three-phase squirrel cage motors

- at 220/230 V / at standard circuit
 - at 50 °C / rated value
- at 460/480 V / at standard circuit

hp

75

• at 50 °C / rated value hp 150

Contact rating designation / for auxiliary contacts / according to UL B300 / R300

Further information:

Information- and Downloadcenter (Catalogs, Brochures,...)

http://www.siemens.com/industrial-controls/catalogs

Industry Mall (Online ordering system)

http://www.siemens.com/industrial-controls/mall

CAx-Online-Generator

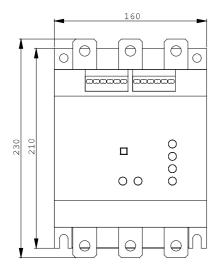
http://www.siemens.com/cax

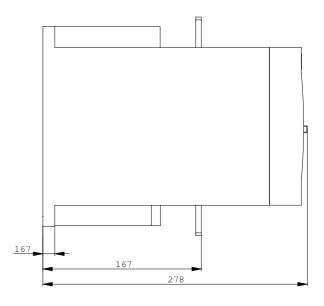
Service&Support (Manuals, Certificates, Characteristics, FAQs,...)

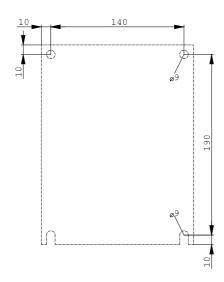
http://support.automation.siemens.com/WW/view/en/3RW4073-2BB44/all

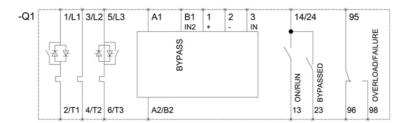
Image database (product images, 2D dimension drawings, 3D models, device circuit diagrams, ...)

http://www.automation.siemens.com/bilddb/cax_en.aspx?mlfb=3RW4073-2BB44









last change: Jul 7, 2014