## SIEMENS

## **Product data sheet**

## 3RT1035-1AC20



CONTACTOR, AC-3 18.5 KW/400 V, AC 24V 50/60HZ, 3-POLE, SIZE S2, SCREW CONNECTION

General technical data:		
product brand name		SIRIUS
Size of the contactor		S2
Protection class IP / on the front		IP20
Degree of pollution		3
Installation altitude / at a height over sea level / maximum	m	2,000
Ambient temperature / during operating	°C	-25 +60
Mechanical operating cycles as operating time		
of the contactor / typical		10,000,000
of the contactor with added auxiliary switch block / typical		10,000,000
<ul> <li>of the contactor with added electronics-compatible auxiliary switch block / typical</li> </ul>		5,000,000
Main circuit:		
Number of NC contacts / for main contacts		0
Number of NO contacts / for main contacts		3
Operating current		
• at AC-1 / at 400 V		
• at 40 °C ambient temperature / rated value	А	60
• at AC-3 / at 400 V / rated value	А	40
• at AC-4 / at 400 V / rated value	А	35

• with 1 current path / at DC-1		
• at 24 V / rated value	А	55
• at 110 V / rated value	А	4.5
• with 2 current paths in series / at DC-1		
• at 24 V / rated value	А	55
• at 110 V / rated value	А	25
• with 3 current paths in series / at DC-1		
• at 24 V / rated value	А	55
• at 110 V / rated value	А	55
• with 1 current path / at DC-3 / at DC-5		
• at 24 V / rated value	А	35
• at 110 V / rated value	А	2.5
• with 2 current paths in series / at DC-3 / at DC-5		
• at 24 V / rated value	А	55
• at 110 V / rated value	А	25
• with 3 current paths in series / at DC-3 / at DC-5		
• at 24 V / rated value	А	55
• at 110 V / rated value	А	55
Service power		
• at AC-2 / at 400 V / rated value	kW	18.5
• at AC-3 / at 400 V / rated value	kW	18.5
• at AC-4 / at 400 V / rated value	W	18,500

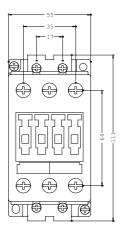
Voltage type / of control feed voltage		AC
Operating range factor control supply voltage rated value / of the magnet coil		
• at 50 Hz		
• for AC		0.8 1.1
• at 60 Hz		
• for AC		0.8 1.1
Apparent pull-in power / of the solenoid / for AC	V·A	170
Apparent holding power / of the solenoid / for AC	V·A	15
Inductive power factor / with the pull-in power of the coil		0.76
Inductive power factor / with the pull-in power of the coil		0.35
Auxiliary circuit:		

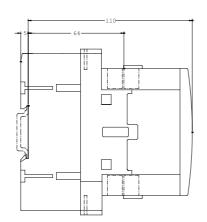
Contact reliability / of the auxiliary contacts	1 faulty switching per 100 million (17 V, 1 mA)
Number of NC contacts / for auxiliary contacts / instantaneous switching	0
Number of NO contacts / for auxiliary contacts / instantaneous switching	0

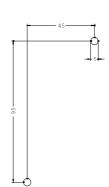
Short-circuit:		
Design of the fuse link		
<ul> <li>for short-circuit protection of the auxiliary switch / required</li> </ul>		fuse gL/gG: 10 A
<ul> <li>for short-circuit protection of the main circuit</li> </ul>		
<ul> <li>with type of assignment 1 / required</li> </ul>		fuse gL/gG: 125 A
at type of coordination 2 / required		fuse gL/gG: 63 A
Installation/mounting/dimensions:		
Mounting type		screw and snap-on mounting onto 35 mm standard mounting rail according to DIN EN 50022
series installation		Yes
Width	mm	55
Height	mm	112
Depth	mm	115
Distance, to be maintained, to earthed part / sidewards	mm	6
Connection type:		
Design of the electrical connection		
for main current circuit		screw-type terminals
for auxiliary and control current circuit		screw-type terminals
Type of the connectable conductor cross-section		
for main contacts		
• solid		2x (0.75 16 mm²)
• stranded		2x (0.75 25 mm²)
finely stranded		
<ul> <li>with conductor end processing</li> </ul>		2x (0.75 16 mm²)
<ul> <li>without conductor final cutting</li> </ul>		2x (0.75 16 mm²)
for AWG conductors / for main contacts		2x (18 2)
for auxiliary contacts		
• solid		2x (0.5 1.5 mm²), 2x (0.75 2.5 mm²), max. 2x (0.75 4 mm²)
finely stranded		
<ul> <li>with conductor end processing</li> </ul>		2x (0.5 1.5 mm²), 2x (0.75 2.5 mm²)
<ul> <li>for AWG conductors / for auxiliary contacts</li> </ul>		2x (20 16), 2x (18 14), 1x 12

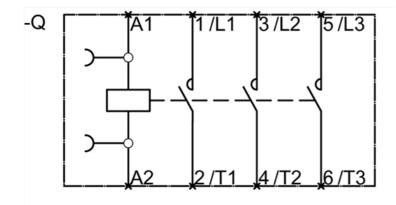
Certificates/approvals:

General Product	t Approval			Functional Safety / Safety of Machinery	Declaration of Conformity
	CSA	EAC		Type Examination	EG-Konf.
Test Certificates	5				
Special Test Certificate	<u>Type Test</u> <u>Certificates/Test</u> <u>Report</u>				
Shipping Approv	val				
ABS	DNV DNV	GL	Lloyd's Register	RINA	RMRS
other					
Confirmation	other	Environmental Confirmations			
Further informa	ition:				
	Downloadcenter (Catalo s.com/industrial-controls/				
•	line ordering system) s.com/industrial-controls/r	mall			
Cax online generation of the second s					
	(Manuals, Certificates, mation.siemens.com/WW				
	product images, 2D dim tion.siemens.com/bilddb/	-		it diagrams,)	









last change:

Jun 18, 2014