# **SIEMENS**

Product data sheet 3RT1023-1AP00



CONTACTOR, AC-3 4KW/400V, AC 230V 50HZ, 3-POLE, SIZE S0, SCREW CONNECTION

| General technical data:   |    |            |
|---|----|------------|
| product brand name  |    | SIRIUS     |
| Size of the contactor   |    | S0         |
| Protection class IP / on the front  |    | IP20       |
| Degree of pollution   |    | 3          |
| Installation altitude / at a height over sea level / maximum  | m  | 2,000      |
| Ambient temperature / during operating  | °C | -25 +60    |
| Mechanical operating cycles as operating time   |    |            |
| of the contactor / typical  |    | 10,000,000 |
| of the contactor with added auxiliary switch block / typical  |    | 10,000,000 |
| <ul> <li>of the contactor with added electronics-compatible auxiliary<br/>switch block / typical</li> </ul> |    | 5,000,000  |

| Main circuit:                                |   |     |  |
|--|---|-----|--|
| Number of NC contacts / for main contacts    |   | 0   |  |
| Number of NO contacts / for main contacts    |   | 3   |  |
| Operating current                            |   |     |  |
| • at AC-1 / at 400 V                         |   |     |  |
| • at 40 °C ambient temperature / rated value | Α | 40  |  |
| • at AC-3 / at 400 V / rated value           | Α | 9   |  |
| • at AC-4 / at 400 V / rated value           | Α | 8.5 |  |

| • with 1 current path / at DC-1  |    |       |
|--|----|-------|
| • at 24 V / rated value  | Α  | 35    |
| • at 110 V / rated value   | Α  | 4.5   |
| • with 2 current paths in series / at DC-1                             |    |       |
| • at 24 V / rated value  | Α  | 35    |
| • at 110 V / rated value   | Α  | 35    |
| • with 3 current paths in series / at DC-1                             |    |       |
| • at 24 V / rated value  | Α  | 35    |
| • at 110 V / rated value   | Α  | 35    |
| • with 1 current path / at DC-3 / at DC-5                              |    |       |
| • at 24 V / rated value  | Α  | 20    |
| • at 110 V / rated value   | Α  | 2.5   |
| • with 2 current paths in series / at DC-3 / at DC-5                   |    |       |
| • at 24 V / rated value  | Α  | 35    |
| • at 110 V / rated value   | Α  | 15    |
| <ul> <li>with 3 current paths in series / at DC-3 / at DC-5</li> </ul> |    |       |
| • at 24 V / rated value  | Α  | 35    |
| • at 110 V / rated value   | Α  | 35    |
| Service power  |    |       |
| • at AC-2 / at 400 V / rated value                                     | kW | 4     |
| • at AC-3 / at 400 V / rated value                                     | kW | 4     |
| • at AC-4 / at 400 V / rated value                                     | W  | 4,000 |
|  |    |       |

| Control circuit:   |     |         |
|--|-----|---------|
| Voltage type / of control feed voltage   |     | AC      |
| Operating range factor control supply voltage rated value / of the magnet coil |     |         |
| • at 50 Hz   |     |         |
| • for AC   |     | 0.8 1.1 |
| Apparent pull-in power / of the solenoid / for AC                              | V-A | 61      |
| Apparent holding power / of the solenoid / for AC                              | V-A | 7.8     |
| Inductive power factor / with the pull-in power of the coil                    |     | 0.82    |
| Inductive power factor / with the pull-in power of the coil                    |     | 0.24    |

| Auxiliary circuit:   |   |  |
|--|---|--|
| Contact reliability / of the auxiliary contacts                          | 1 faulty switching per 100 million (17 V, 1 mA) |  |
| Number of NC contacts / for auxiliary contacts / instantaneous switching | 0   |  |
| Number of NO contacts / for auxiliary contacts / instantaneous switching | 0   |  |

## Short-circuit:

| Design of the fuse link   |         |            |
|---|---------|------------|
| • for short-circuit protection of the auxiliary switch / required | fuse gl | L/gG: 10 A |
| • for short-circuit protection of the main circuit                |         |            |
| • with type of assignment 1 / required                            | fuse gl | L/gG: 63 A |
| • at type of coordination 2 / required                            | fuse gl | L/gG: 25 A |

| Installation/mounting/dimensions:                       |    |  |
|---|----|--|
| Mounting type   |    | screw and snap-on mounting onto 35 mm standard mounting rail according to DIN EN 50022 |
| series installation                                     |    | Yes  |
| Width   | mm | 45   |
| Height  | mm | 85   |
| Depth   | mm | 91   |
| Distance, to be maintained, to earthed part / sidewards | mm | 6  |

| Connection type:                                  |   |
|---|---|
| Design of the electrical connection               |   |
| for main current circuit                          | screw-type terminals                                      |
| • for auxiliary and control current circuit       | screw-type terminals                                      |
| Type of the connectable conductor cross-section   |   |
| • for main contacts                               |   |
| • solid   | 2x (1 2.5 mm²), 2x (2.5 6 mm²), max. 2x 10 mm²            |
| • finely stranded                                 |   |
| <ul> <li>with conductor end processing</li> </ul> | 2x (1 2.5 mm²), 2x (2.5 6 mm²)                            |
| • for AWG conductors / for main contacts          | 2x (20 16), 2x (18 14), 1x 12                             |
| • for auxiliary contacts                          |   |
| • solid   | 2x (0.5 1.5 mm²), 2x (0.75 2.5 mm²), max. 2x (0.75 4 mm²) |
| • finely stranded                                 |   |
| with conductor end processing                     | 2x (0.5 1.5 mm²), 2x (0.75 2.5 mm²)                       |
| • for AWG conductors / for auxiliary contacts     | 2x (20 16), 2x (18 14), 1x 12                             |

### Certificates/approvals:

#### **General Product Approval**

Functional Safety / Safety of Machinery Declaration of Conformity

Type Examination











#### **Test Certificates**

Special Test Certificate Type Test
Certificates/Test
Report

#### **Shipping Approval**













other

Confirmation

other

Environmental Confirmations

### **Further information:**

Information- and Downloadcenter (Catalogs, Brochures,...)

http://www.siemens.com/industrial-controls/catalogs

Industry Mall (Online ordering system)

http://www.siemens.com/industrial-controls/mall

#### Cax online generator:

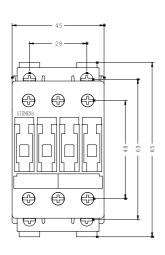
http://www.siemens.com/cax

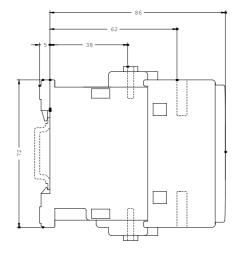
Service&Support (Manuals, Certificates, Characteristics, FAQs,...)

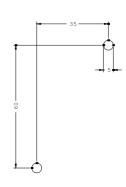
http://support.automation.siemens.com/WW/view/en/3RT1023-1AP00/all

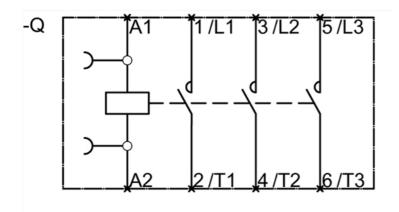
 $Image\ database\ (product\ images,\ 2D\ dimension\ drawings,\ 3D\ models,\ device\ circuit\ diagrams,\ ...)$ 

 $\underline{\text{http://www.automation.siemens.com/bilddb/cax\_en.aspx?mlfb=3RT1023-1AP00}$ 









last change: Aug 4, 2014